

## **FEATURES:**

- Architectural luminaire with direct or indirect distribution.
- Light source: LED board (5.5"/11"/22"/24").
- Diffused illumination is provided by high efficiency frosted opal lens.
- Suitable for surface, suspended and recessed installations.
- Extruded aluminum body comes with white, black or grey finish.
- Also available with custom color options.
- LED Strips are rated for 60,000hrs. L80 with +90 CRI.
- Has a proven record in office, commercial and retail installations.
- Custom modifications are available.
- ED luminaires are certified to CSA and UL Standards.

reinventlight

## SPECIFICATION: SOURCE DRIVER MOUNTING LENS FINISH OPTIONS RADIANCE VOLTAGE CCT **ED TRIAD+** Enter the Product Code into the boxes above. SIZE **RADIANCE DRIVER SOURCE VOLTAGE** 120V 25WLED ST - Standard (Non-Dimming) 2x2x2 Feet DD - Direct (100%Down) 277V 50WLED ☐ DL - 0-10V Dimming (1%) 3x3x3 Feet ■ ID - Indirect (100%Up)\*\* 347V\* 75WLED\* DA - DALI 4x4x4 Feet \*Light Distribution \*\*Suspended Configuration only. \* \* Available for 3 & 4 Feet. \*Not available for all configurations. \* Specify required length. \* Please specify dimming method. \*\* Custom angles are available. **MOUNTING CCT OPTIONS** LENS **FINISH** WH - White ■ No Options\* S4-Suspension 4Feet OP - Opal 30K/90CRI - 3000Kelvin BK - Black DS-Daylight Sensor ☐ S6-Suspension 6Feet 35K/90CRI - 3500Kelvin ☐ GR - Grey S Feet\* 40K/90CRI - 4000Kelvin DC - Dual Circuit\*\* WM - Wall Mount CF - Custom RAL# TW - Tunable White\*\* OS - Occupancy Sensor (2700K-6500K) DOS - Daylight & Occupancy Sensor SF - Surface Mount \*Leave Empty. RT - Recessed Trimless \*Other options are available. \*\*Available with Dali controls \*\*Down /Up Control separately. \*Please specify required Length.

## LUMEN OUTPUT

LOWILIA GOTT GT.			
Watts	30K	35K	40K
25W	2610 lm	2650 lm	2690 lm
50W	5150 lm	5250 lm	5380 lm
75W	7720 lm	7875 lm	8030 lm

















905-830-0339 / 1-800-667-9281

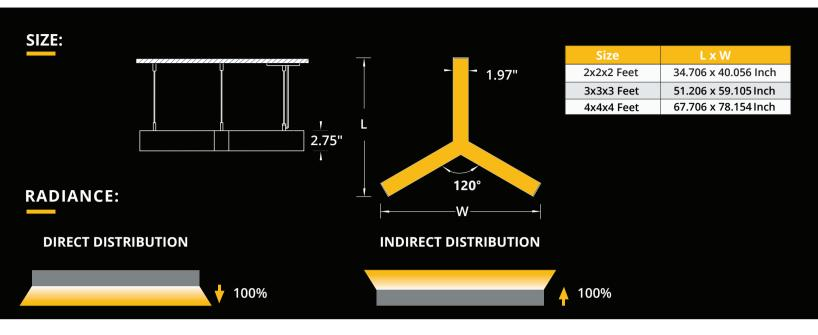


info@edisonlighting.ca



www.edisonlighting.ca

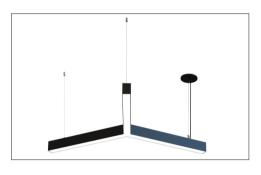




## **MOUNTING:**



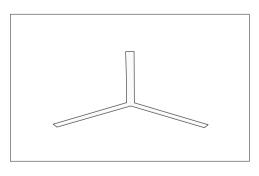
**SURFACE MOUNT** 



**SUSPENDED** 



**WALL MOUNT** 



**RECESSED TRIMLESS**