



FEATURES:

- Architectural luminaire with direct or direct-indirect distribution.
- Light source: LED 5.5" board.
- Diffused illumination is provided by high efficiency frosted opal lens.
- Sleek body of the luminaire combines two aluminum side with laser cut metal top enclosure.
- Suitable for suspended and wall mounted installations.
- Extruded aluminum body comes with white, black or grey finish.
- Also available with custom color options.
- LED Strips are rated for 60,000hrs. L80 with +90 CRI.
- Has a proven record in office, commercial and retail installations.
- Custom modifications are available.
- ED luminaires are certified to CSA and UL Standards. reinventlight

SPECIFICATION: ED RING+ SIZE SOURCE RADIANCE VOLTAGE DRIVER MOUNTING LENS FINISH CCT OPTIONS Enter the Product Code into the boxes above.						
MOUNTING C4-Canopy 4Feet* C6-Canopy 6Feet* Feet** S4-Suspension 4Feet	LENS OP - Opal	FINISH WH - White BK - Black GR - Grey CF - Custom	CCT 30K/90CRI - 3000Kelvin 35K/90CRI - 3500Kelvin 40K/90CRI - 4000Kelvin TW - Tunable White**	OPTIONS No Options* DC - Dual Circuit** *Leave Empty. **Down /Up Control separately.		

*Canopy installation is not available for custom sizes. **Please specify required Length.

LUMEN OUTPUT:

☐ S6-Suspension 6Feet

S Feet**

WM - Wall Mount SF - Surface Mount

	Watts	30K	35K	40K	
	25W	2205 lm	2250 lm	2295 lm	
	50W	4410 lm	4500 lm	4590 lm	
	75W	6610 lm	6750 lm	6890 lm	














**** 905-830-0339 / 1-800-667-9281



info@edisonlighting.ca



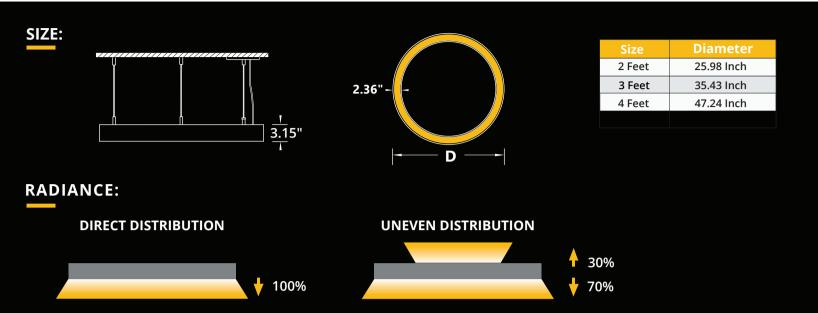
(2700K-6500K)

*Other options are available.

**Available with BT control

www.edisonlighting.ca





MOUNTING:




SUSPENDED - CEILING CANOPY



SUSPENDED - STRAIGHT WIRE



SURFACE MOUNT



WALL MOUNT

