


ED SQUARE+



FEATURES:

- Architectural luminaire with direct or direct-indirect distribution.
- Light source: LED board (5.5"/11"/22"/24").
- Diffused illumination is provided by high efficiency frosted opal lens.
- Suitable for surface, suspended and recessed installations.
- Extruded aluminum body comes with white, black or grey finish.
- Also available with custom color options.
- LED Strips are rated for 60,000hrs. L80 with +90 CRI.
- Has a proven record in office, commercial and retail installations.
- Custom modifications are available.
- ED luminaires are certified to CSA and UL Standards.

reinventlight SPECIFICATION: SOURCE DRIVER MOUNTING LENS FINISH CCT OPTIONS RADIANCE VOLTAGE **ED SQUARE+** Enter the order code into the boxes above. **RADIANCE** SIZE SOURCE **VOLTAGE DRIVER** DD - Direct (100%Down) 120V 2x2 Feet 25WLED ST - Standard (Non-Dimming) ID - Indirect (100%Up)** 3x3 Feet 50WLED 277V DL - 0-10V Dimming (1%) 75WLED* UD - Uneven (70%Down/30%Up)** 347V* DA - DALI 4x4 Feet * Available for 3 & 4 Feet. IL - Inner Lit (100% Inward) * *Not available for all configurations. OL - Outer Lit (100%Outward) *Specify required size. * Please specify dimming method. *Light Distribution. **Suspended Configuration only **CCT MOUNTING LENS FINISH OPTIONS** S4-Suspension 4Feet OP - Opal WH - White ■ No Options* 30K/90CRI - 3000Kelvin BK - Black S6-Suspension 6Feet DS-Daylight Sensor 35K/90CRI - 3500Kelvin GR - Grev S Feet* DC - Dual Circuit** 40K/90CRI - 4000Kelvin CF - Custom RAL# WM - Wall Mount ☐ TW - Tunable White** OS - Occupancy Sensor (2700K-6500K) SF - Surface Mount DOS - Daylight & Occupancy Sensor *Other options are available. RT - Recessed Trimless **Available with Dali controls. **Down /Up Control separately *Please specify required Length. **LUMEN OUTPUT:** Project:

Watts	30K	35K	40K
25W	2610 lm	2650 lm	2690 lm
50W	5150 lm	5250 lm	5380 lm
75W	7720 lm	7875 lm	8030 lm















905-830-0339 / 1-800-667-9281



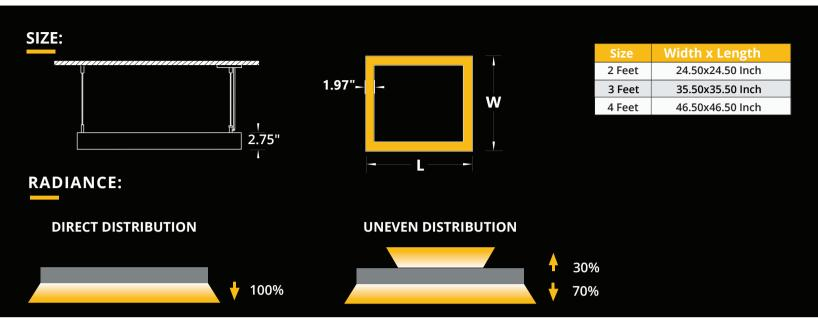
info@edisonlighting.ca



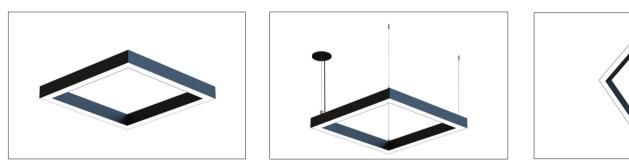
www.edisonlighting.ca



ED SQUARE+



MOUNTING:

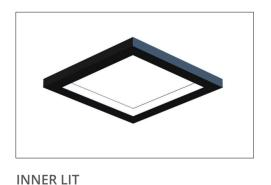




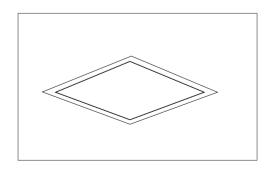
SURFACE MOUNT

SUSPENDED

WALL MOUNT



OUTER LIT



RECESSED TRIMLESS