


# **ED RECTANGLE+**



### **FEATURES:**

- Architectural luminaire with direct or direct-indirect distribution.
- Light source: LED board (5.5"/11"/22"/24").
- Diffused illumination is provided by high efficiency frosted opal lens.
- Suitable for surface, suspended and recessed installations.
- Extruded aluminum body comes with black or white finish.
- Also available with custom color options.
- LED Strips are rated for 60,000hrs. L80 with +90 CRI.
- Has a proven record in office, commercial and retail installations.
- Custom modifications are available.
- ED luminaires are certified to CSA and UL Standards.

reinventlight

#### SPECIFICATION: SOURCE RADIANCE VOLTAGE DRIVER MOUNTING LENS FINISH OPTIONS **ED RECTANGLE+** Enter the order code into the boxes above.

SIZE **SOURCE RADIANCE DRIVER VOLTAGE** 1x2 Feet DD - Direct (100%Down) ST - Standard (Non-Dimming) 25WLED 120V 1x3 Feet DL - 0-10V Dimming (1%) □ ID - Indirect (100%Up)\*\* 50WLED 277V DA - DALI 1x4 Feet ■ UD - Uneven(70%Down/30%Up)\*\* 347V\* \*Other Wattages are available. ☐ IL - Inner Lit (100% Inward) \*Not available for all configurations. \* OL - Outer Lit (100%Outward) \* Please specify dimming method. \*Specify required size \*Light Distribution

MOUNTING **LENS FINISH** CCT S4-Suspension 4Feet BK - Black 30K/90CRI - 3000Kelvin OP - Opal S6-Suspension 6Feet WH - White 35K/90CRI - 3500Kelvin Feet\* S

\*\*Suspended Configuration only.

CF - Custom RAL# 40K/90CRI - 4000Kelvin TW - Tunable White\*\* (2700K-6500K)

\*Other options are available. \*\*Available with Dali controls.

## **OPTIONS**

■ No Options\*

DS-Daylight Sensor DC - Dual Circuit\*\*

OS - Occupancy Sensor

DOS - Daylight & Occupancy Sensor

\*\*Down /Up Control separately.

\*Please specify required Length.

WM - Wall Mount

SF - Surface Mount

RT - Recessed Trimless

LUMEN OUTPUT:			
Watts	30K	35K	40K
25W	2610 lm	2650 lm	2690 lm
50W	5150 lm	5250 lm	5380 lm











Project: Type:

905-830-0339 / 1-800-667-9281



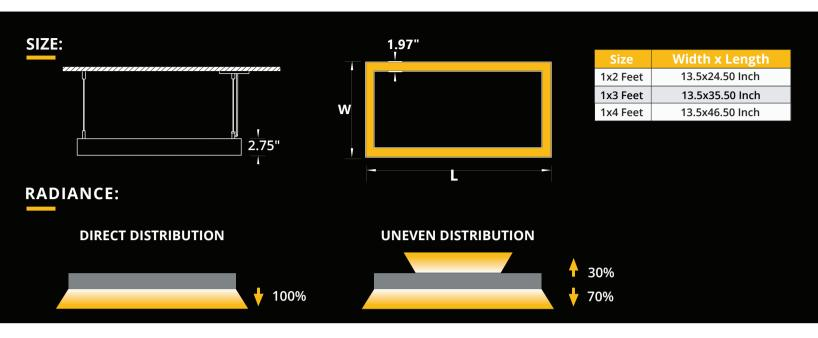
info@edisonlighting.ca



www.edisonlighting.ca








### **MOUNTING:**

**SURFACE MOUNT** 

**INNER LIT** 










**WALL MOUNT** 



**OUTER LIT** 



**RECESSED TRIMLESS** 

