

## **FEATURES:**

- Architectural luminaire with direct or direct-indirect distribution.
- Light source: LED board (5.5"/11"/22"/24").
- Diffused illumination is provided by high efficiency frosted opal lens.
- Suitable for surface, suspended and recessed installations.
- Extruded aluminum body comes with black or white finish.
- Also available with custom color options.
- LED Strips are rated for 60,000hrs. L80 with +90 CRI.
- Has a proven record in office, commercial and retail installations.
- Custom modifications are available.
- ED luminaires are certified to CSA and UL Standards.

reinventlight

## SPECIFICATION:

| 5. Lett text tott.   |  |   |  |  |  |  |
|--|--|---|--|--|--|--|
| ED CROSS+  | SOURCE —   | RADIANCE VOLTAGE  — Enter the Product Code in                   | DRIVER MOUNTING LENS  nto the boxes above.   | FINISH CCT OPTIONS — — — — — — — — — — — — — — — — — — —   |  |  |
| SIZE  2 Feet  3 Feet  4 Feet  * Specify required length. ** Custom angles are available.   | SOURCE  25WLED  50WLED  75WLED*  * Available for 3 & 4 Feet. | VOLTAGE  120V 277V 347V* *Not available for all configurations. | RADIANCE  DD - Direct (100%Down)  ID - Indirect (100%Up)**  UD - Uneven(70%Down/30%Up *Light Distribution. **Suspended Configuration only.                             | DRIVER  ST - Standard (Non-Dimming)  DL - 0-10V Dimming (1%)  A - DALI  DA - DALI  * Please specify dimming method.  |  |  |
| MOUNTING  S4-Suspension 4Feet S6-Suspension 6Feet S Feet* WM - Wall Mount SF - Surface Mount RT - Recessed Trimless *Please specify required Length. | LENS  OP - Opal  | FINISH  BK - Black WH - White CF - Custom RAL#                  | 30K/90CRI - 3000Kelvin 35K/90CRI - 3500Kelvin 40K/90CRI - 4000Kelvin TW - Tunable White** (2700K-6500K)  *Other options are available. **Available with Dali controls. | OPTIONS  No Options* DS-Daylight Sensor DC - Dual Circuit** OS - Occupancy Sensor DOS - Daylight & Occupancy Sensor *Leave Empty. **Down /Up Control separately. |  |  |

## **LUMEN OUTPUT:**

| Watts | 30K     | 35K     | 40K     |
|-------|---------|---------|---------|
| 25W   | 2610 lm | 2650 lm | 2690 lm |
| 50W   | 5150 lm | 5250 lm | 5380 lm |
| 75W   | 7720 lm | 7875 lm | 8030 lm |















**\** 905-830-0339 / 1-800-667-9281

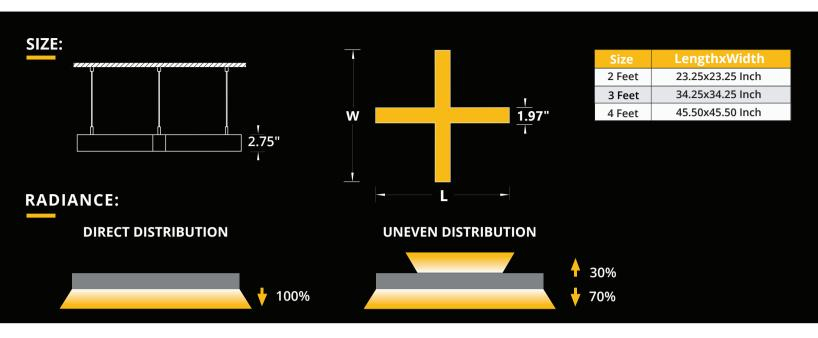


info@edisonlighting.ca




www.edisonlighting.ca






## **MOUNTING:**




**SURFACE MOUNT** 



**SUSPENDED** 



**WALL MOUNT** 



**RECESSED TRIMLESS** 

