

### **FEATURES**:

- Architectural luminaire with direct or indirect distribution.
- Light source: LED board (5.5"/11"/22"/24").
- Diffused illumination is provided by high efficiency frosted opal lens.
- Suitable for surface, suspended and recessed installations.
- Extruded aluminum body comes with white, black or grey finish.
- Also available with custom color options or vinyl decals.
- LED Strips are rated for 60,000hrs. L80 with +90 CRI.
- Has a proven record in office, commercial and retail installations.
- Custom modifications are available.
- ED luminaires are certified to CSA and UL Standards.

reinventlight

#### SPECIFICATION:

ED TRIANGLE+	SIZE SOURCE -	RADIANCE VOLTAGE  Enter the order code in	DRIVER MOUNTING LENS  nto the boxes above.	FINISH CCT OPTIONS  — OPTIONS
2x2x2 Feet 3x3x3 Feet 4x4x4 Feet *Specify required length. **Custom angles are available.	SOURCE  25WLED  50WLED  75WLED*  * Available for 3 & 4 Feet.	RADIANCE  DD - Direct (100%D  ID - Indirect (100%L  IL - In Lite  OL - Out Lite  *Light Distribution.  **Suspended Configuration only.		DRIVER  ST - Standard  DL - 0-10V Dimming (1%)  DA - DALI  rations.  * Please specify dimming method.
MOUNTING  ☐ S4-Suspension 4Feet	LENS  OP - Opal	FINISH  WH - White	<b>CCT</b> ☐ 30K/90CRI - 3000Kelvin	OPTIONS  No Options*

# \*Please specify required Length.

S6-Suspension 6Feet

S Feet\*

WM - Wall Mount

SF - Surface Mount

RT - Recessed Trimless

# **LUMEN OUTPUT:**

Watts	30K	35K	40K
25W	2610 lm	2650 lm	2690 lm
50W	5150 lm	5250 lm	5380 lm
75W	7720 lm	7875 lm	8030 lm





BK - Black

GR - Grey

CF - Custom RAL#

☐ VD - Vinyl Decal\*

\* Please provide 600dpi Image.







35K/90CRI - 3500Kelvin

40K/90CRI - 4000Kelvin

☐ TW - Tunable White\*\*

\*Other options are available.

\*\*Available with Dali controls

(2700K-6500K)



☐ DS-Daylight Sensor

DC - Dual Circuit\*\*

\*Leave Empty.

\*\*Down /Up Control separately.

OS - Occupancy Sensor

DOS - Daylight & Occupancy Sensor



905-830-0339 / 1-800-667-9281



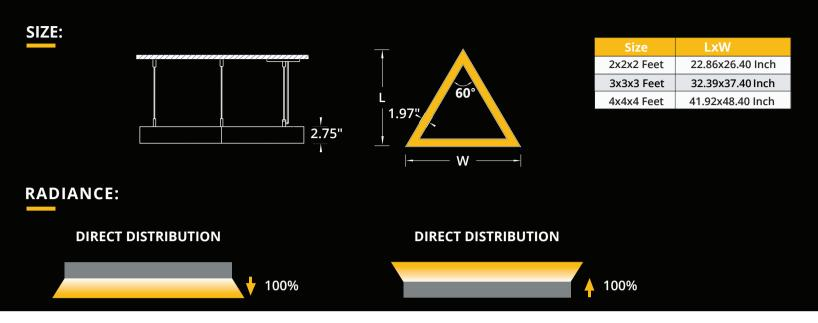
info@edisonlighting.ca



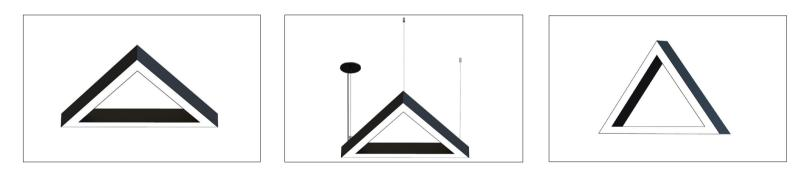
www.edisonlighting.ca








## **MOUNTING:**



SURFACE MOUNT SUSPENDED WALL MOUNT



RECESSED TRIMLESS OUT-LITE IN-LITE